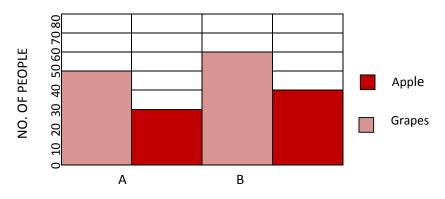
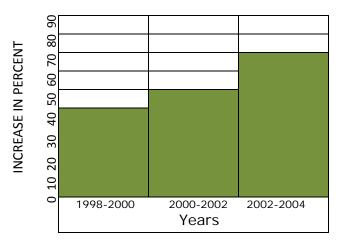
Date

Use the graphs to answer the questions:

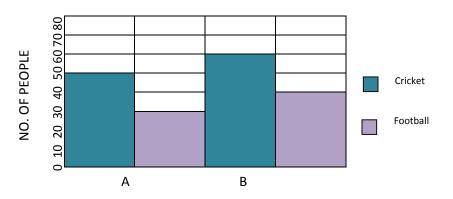


## FAVORITE FRUIT



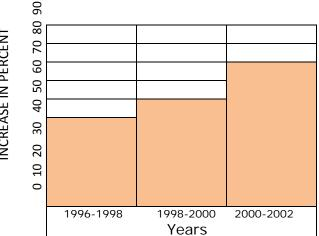
- 1. What is the number of people whose favorite fruit is in A?
- 2. What is the number of people whose favorite fruit is in B?
- **3.** What is the total number of people whose favorite fruit is grapes?
- **4.** What is the total number of people who have apple as their favorite fruit?
- 5. What is the difference in the number of people whose favorite fruit is apple and those who prefer grapes?
- 6. What is the population growth between the years 1998-2000?
- **7.** What is the population growth in year 2002-2004?
- **8.** What is the difference in the percentage of population growth in the years 00-02 and 1998-2000?
- **9.** What is the difference in percent of population growth year 2002-2004 and 1998-2000?
- **10.** What is the population growth in year 2000-2002?

Use the graphs to answer the questions:



## FAVORITE GAME

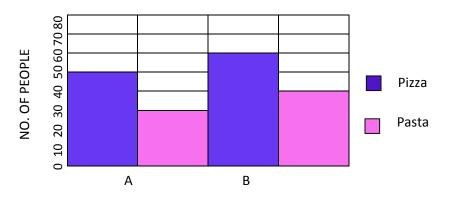
#### POPULATION GROWTH



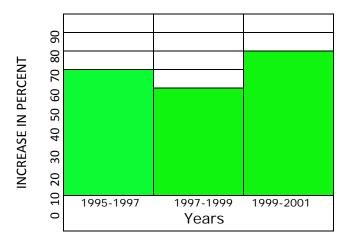
- 1. What is the number of people whose favorite games is A?
- 2. What is the number of people whose favorite games is B?
- 3. What is the total number of people whose favorite game is cricket?
- 4. What is the number of people whose favorite games is football?
- 5. What is the difference in the number of people whose favorite game is cricket and the other sport?
- 6. What is the population growth between the years 1996-1998?
- 7. What is the population growth in year 2000-2002?
- 8. What is the difference in the percentage of population growth in the years 1996-1998 and 1998-2000?
- 9. What is the difference in percent of population growth year 1998-2000 and 2000-2002?
- 10. What is the population growth in year 2000-2002?

Date

Use the graphs to answer the questions:

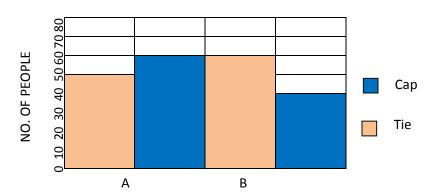


FAVORITE FOOD



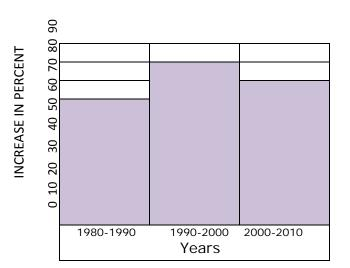
- 1. What is the number of people whose favorite food is A?
- **2.** What is the number of people whose favorite food is B?
- **3.** What is the total number of people whose favorite food is pizza?
- 4. What is the number of people whose favorite food is pasta?
- 5. What is the difference in the number of people whose favorite food is pizza and those that prefer pasta?
- 6. What is the population growth between the years 1995-1997?
- **7.** What is the population growth in year 1999-2001?
- 8. What is the difference in the percentage of population growth in the years 1995-1997 and 1997 1999?
- **9.** What is the difference in percent of population growth year 1997-1999 and 1999-2001?
- **10.** What is the population growth in year 1997-1999?

Use the graphs to answer the questions:



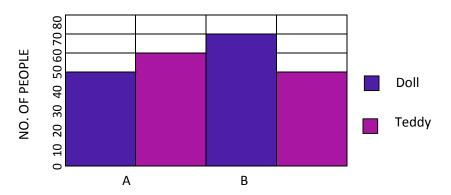
#### **FAVORITE CLOTH**

- **1.** What is the number of people whose favorite cloth is in A?
- **2.** What is the number of people whose favorite cloth is in B?
- **3.** What is the total number of people whose favorite cloth is cap?
- **4.** What is the number of people whose favorite cloth is tie?
- 5. What is the difference in the number of people whose favorite piece of clothing is a cap and those who prefer a tie?
- **6.** What is the population growth between the years 1980-1990?
- **7.** What is the population growth in year 2000-2010?
- **8.** What is difference in percent of population growth year 1990-2000 and 2000-2010?
- **9.** What is the difference in percent of population growth year 1980-1990 and 1990-2000?
- **10.** What is the population growth in year 1990-2000?

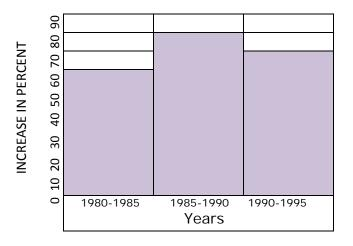


Date

Use the graphs to answer the questions:



FAVORITE TOY



- 1. What is the number of people whose favorite toy is in A?
- 2. What is the number of people whose favorite toy is in B?
- **3.** What is the total number of people whose favorite toy is a teddy?
- **4.** What is the total number of people whose favorite toy is a doll?
- 5. What is the difference in the number of people whose favorite toy is a doll versus those who prefer a teddy?
- **6.** What is the population growth between the years 1990-1995?
- **7.** What is the population growth in year 1980-1985?
- 8. What is the difference in the percentage of population growth in the years 1985-1990 and 1990-1995?
- **9.** What is the difference in the percentage of population growth in the years 1985-1990 and 1980-1985?
- **10.** What is the population growth in year 1985-1990?

